




Presentation flow

- Overview of digital adoption in ASEAN
- Finance's Journey to the Future?
- Technologies in Play
- GenNext and the impact of technology





Overview of digital adoption - Asean

- Digital economy currently US\$150 billion
 - Expected to grow to US\$200 billion by 2025, (6%) of GDP)
- E-commerce US\$88 billion
- **ASEAN Smart Cities Network**
- Young and connected peoples











Sources: Global-is-Asian, Lee Kuan Yew School of Public Policy's digital platform, asean.org, A.T. Kearney (40% below age of 30 and digital native)



Technology adoption can change .. very quickly .. even among SMEs

2017

- 76% have invested in innovative technology
 - 48% expect significant impact on their business over the next decade

(source: MYOB Business Monitor research)

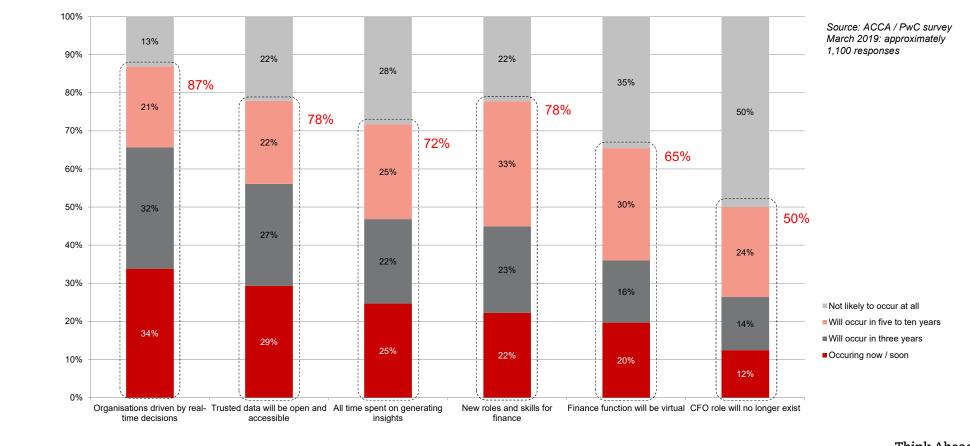
2016

- 80% preferred to delay digital adoption offering long-term benefits
 - 55% have access to customer data that feeds into digital technology



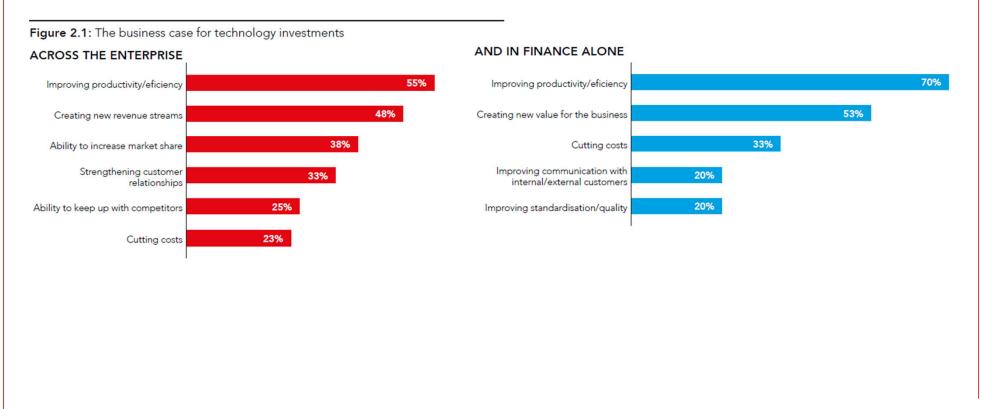
ACCA

Finance's Journey to the Future?




ACCA

But why should we invest in Technology?











Types of Analytics: evolve from 2Ds to 2Ps

Descriptive

- What happened?
- Analytics of the past
- Allows us to learn from past behaviours and actions
- Uses statistics
- Examples:
 inventory
 levels, average
 \$\$ spent per
 customer, sales
 and profit
 trends

Diagnostic


- Why something happened?
- In depth insights to a particular problem
- Uses BI type tools
- Examples: analyse what caused profit or revenue targets to be missed


Predictive

- Predict what might happen
- Understanding the future
- Provides actionable insights based on data
- Provides estimates of the likelihood of a particular outcome
- Historical data and statistical models and algorithms
- Examples: forecasting consumer behaviour and purchasing patterns, credit scores

Prescriptive

- Not only what will happen but also why it will happen
- Quantifies the effect of future decisions to advise possible outcomes
- Uses a combination of business rules, algorithms, machine learning and computational modelling procedures
- Examples: inventory management and production scheduling





```
oolean Number String Function Array Date RegE:
__acca} function F(e) {var t=_[e]={}; return b.eac
t[1])===!1&&e.stopOnFalse){r=!1;break}n=!1,u&
?o=u.length:r&&(s=t,c(r))}return this},remove
nction(){return u=[],this}.disable:function().
                                                                                                       Use of software to perform
re:function(){return p.
                                                                                                                                                                                                ent
                                                                                                       repetitive, rules-based
ending",r={state:functi
                                                                                                                                                                                                VS:
                                                                                                       knowledge work across an
romise)?e.promise().dor
                                                                                                                                                                                                 .re
                                                                                                       organization as a substitute
dd(function(){n=s},t[11
                                                                                                                                                                                                2].
for, or aide to, human workers | -0, n=h.call(arguments), | -11. | -2. | | -2. | | -2. | | -2. | | -2. | | -2. | | -2. | | -2. | | -2. | | -2. | | -2. | | -2. | | -2. | | -2. | | -2. | | -2. | | -2. | | -2. | | -2. | | -2. | | -2. | | -2. | | -2. | | -2. | | -2. | | -2. | | -2. | | -2. | | -2. | | -2. | | -2. | | -2. | | -2. | | -2. | | -2. | | -2. | | -2. | | -2. | | -2. | | -2. | | -2. | | -2. | | -2. | | -2. | | -2. | | -2. | | -2. | | -2. | | -2. | | -2. | | -2. | | -2. | | -2. | | -2. | | -2. | | -2. | | -2. | | -2. | | -2. | | -2. | | -2. | | -2. | | -2. | | -2. | | -2. | | -2. | | -2. | | -2. | | -2. | | -2. | | -2. | | -2. | | -2. | | -2. | | -2. | | -2. | | -2. | | -2. | | -2. | | -2. | | -2. | | -2. | | -2. | | -2. | | -2. | | -2. | | -2. | | -2. | | -2. | | -2. | | -2. | | -2. | | -2. | | -2. | | -2. | | -2. | | -2. | | -2. | | -2. | | -2. | | -2. | | -2. | | -2. | | -2. | | -2. | | -2. | | -2. | | -2. | | -2. | | -2. | | -2. | | -2. | | -2. | | -2. | | -2. | | -2. | | -2. | | -2. | | -2. | | -2. | | -2. | | -2. | | -2. | | -2. | | -2. | | -2. | | -2. | | -2. | | -2. | | -2. | | -2. | | -2. | | -2. | | -2. | | -2. | | -2. | | -2. | | -2. | | -2. | | -2. | | -2. | | -2. | | -2. | | -2. | | -2. | | -2. | | -2. | | -2. | | -2. | | -2. | | -2. | | -2. | | -2. | | -2. | | -2. | | -2. | | -2. | | -2. | | -2. | | -2. | | -2. | | -2. | | -2. | | -2. | | -2. | | -2. | | -2. | | -2. | | -2. | | -2. | | -2. | | -2. | | -2. | | -2. | | -2. | | -2. | | -2. | | -2. | | -2. | | -2. | | -2. | | -2. | | -2. | | -2. | | -2. | | -2. | | -2. | | -2. | | -2. | | -2. | | -2. | | -2. | | -2. | | -2. | | -2. | | -2. | | -2. | | -2. | | -2. | | -2. | | -2. | | -2. | | -2. | | -2. | | -2. | | -2. | | -2. | | -2. | | -2. | | -2. | | -2. | | -2. | | -2. | | -2. | | -2. | | -2. | | -2. | | -2. | | -2. | | -2. | | -2. | | -2. | | -2. | | -2. | | -2. | | -2. | | -2. | | -2. | | -2. | | -2. | | -2. | | -2. | | -2. | | -2. | | -2. | | -2. | | -2. | | -2. | | -2. | | -2. | | -2. | | -2. | | -2. | | -2. | | -2. | | -2. | | -2. | | -2.
(r), l=Array(r);r>t;t++)n[t]&&b.isFunction(n[t
/><a href='/a'>a</a><input
/TagName("input")[0],r.style.cssText="top:1px
```



RPA demo – what does it do

<u>Click</u>



Benefits

- Automating time-consuming, repetitive tasks
- Greater accuracy and compliance of data
- Reduces human error
- Greater security of data and information
- More affordable for SMEs
- Simpler to implement

Source: theinformation-age.com







RPA state of adoption

 75% of respondents in the largest organisations (>\$25billion turnover) were using it, versus only 1/3 in the smallest organisations (<\$50m)

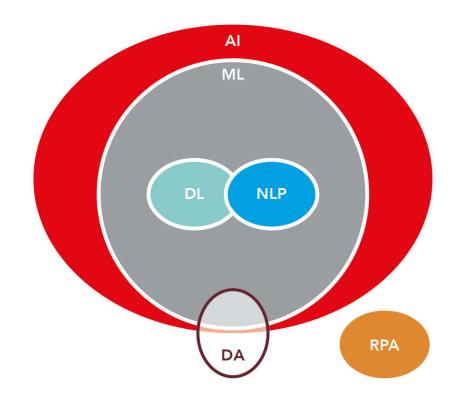
To what extent is your organisation's finance function deploying RPA? (by country)





ACCA

Making sense of Al.. hype or reality?



ML: Machine learning

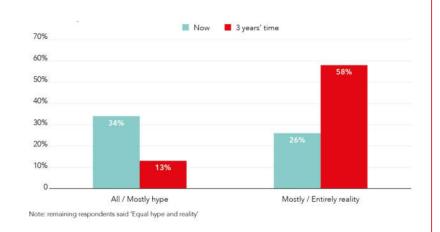
DL: Deep learning

NLP: Natural language processing

Al: Artificial intelligence


DA: Data analytics

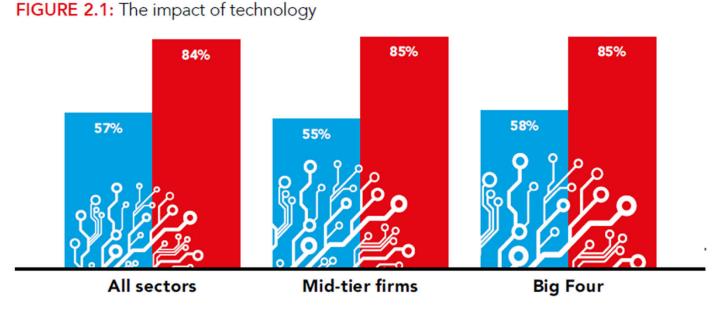
RPA: Robotic process automation





Are we at risk of technology displacing finance professionals?





- Technology will replace many entry level roles in the profession
- Technology will enable finance professionals to focus on much higher value-added activity



ACCA Insights: impact of digital

Weblink:


<u>http://www.accaglobal.com/gb/en/professional-insights/app.html</u>

Download the ACCA Insights app















Think Ahead

